

BNP PARIBAS

KEY INDICATORS – 30 JUNE 2020

€11.675m

Revenues (+4% vs Q219)

€1.447m

Cost of risk (x2.3 vs 2019)

12.4% CET1⁽¹⁾ Ratio

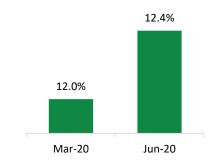
€425bn Liquidity reserve 133%

Liquidity coverage ratio

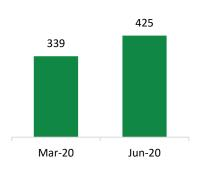
- BNP Paribas entered the Covid-19 crisis, benefiting from a diversified and resilient business model
- Structural diversification of revenues & risks leading to recurrent income generation and low risk profile
- Good level of result in a context marked by the health crisis
- Solid capital & liquidity position
- Ability to mobilise its strengths and resources in challenging times

A strong model & long-term capacity to create value in changing economic, technological, environmental regulatory & societal environments



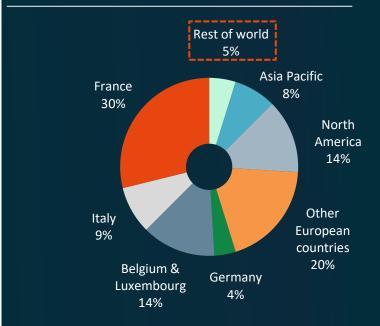


LIQUIDITY RESERVE (€BN)

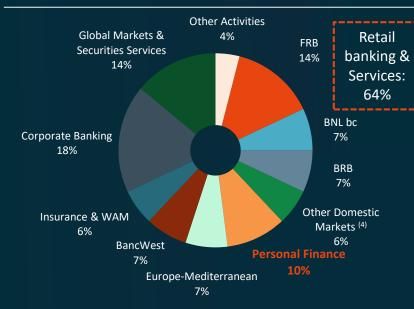




GROSS COMMITMENTS⁽²⁾ BY REGION – 30 JUNE 2020



BASEL 3⁽³⁾ RISK-WEIGHTED ASSETS BY BUSINESS – 30 JUNE 2020



Source: BNP Paribas Group Q2 2020 results, (1) Common Equity Tier 1. Solvency ratio. Capital requirements directive (CRD4), (2) Total gross commitments on and off balance sheet unweighted of €1.776bn as at 30 June 2020; (3) CRD4; (4) Including Luxembourg

BNP PARIBAS PERSONAL FINANCE & RCS

BNP PARIBAS S.A.



- Strong shareholder support from the ultimate parent, through the BNP guarantee on the R10bn DMTN Programme.
- BNP provides a 2nd level guarantee (conditional and irrevocable) where Noteholders are entitled to claim against the guarantee after two business days without payment from the 1st guarantor (RCS Cards).
- BNP Paribas is given 8 business days in which to pay Noteholders.

BNP PARIBAS PERSONAL FINANCE S.A.



JUNE 2020 RESULTS: REBOUND IN ACTIVITY, STRENGTHENED RISK PROFILE IN COPING WITH THE CRISIS

Business impact of public health measures - gradual recovery

Risk profile benefitting from its product and geographical mix

Proactive support for customers

€1,302M

Revenues (-9.6% vs Q2 2019)

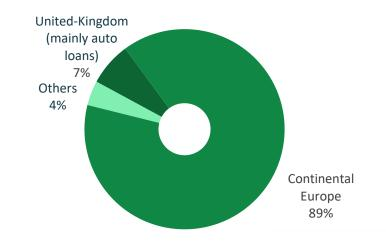
€641m

Opex (-8.6% vs Q2 2019)

€210m

Pre-tax income (-53.7% vs Q2 2019)

BREAKDOWN IN AVERAGE OUTSTANDINGS – 30 JUNE 2020



BNP PARIBAS PERSONAL FINANCE SOUTH AFRICA LTD "RCS"





RCS OVERVIEW

>2.9m

Active customers

R15.4bn

Gross debtors book

>28k

Total stores

- Consumer finance business offering a range of financial products under its brand name and in association with a number of leading retail and commercial partners
- Independent, JSE-debt listed and highly regulated financial services company
- Strong shareholder support from ultimate, listed shareholder, BNP Paribas (France), through:
 - R1.5bn committed standby liquidity facility
 - Guarantee on RCS funding
- Product offering includes:
 - The RCS Card & various partner-branded cards provide convenient retail credit facilities to customers
 - The RCS credit card and various partner-branded credit cards
 - RCS Loans provide customers with cash, auto and retail loan offerings
 - RCS insurance include customer protection insurance and accidental death cover, as well as funeral cover and personal accident cover











RCS RESPONSE TO COVID-19

PROTECT OUR PEOPLE & **ASSETS**

INITIATIVES LAUNCHED BY RCS

ENTERPRISE PANDEMIC MONITORING IN PLACE

ENABLING OUR OPERATIONS

MONITOR & CONTROL OUR COSTS

REVIEW OUR COMMERCIAL ACTIVITIES

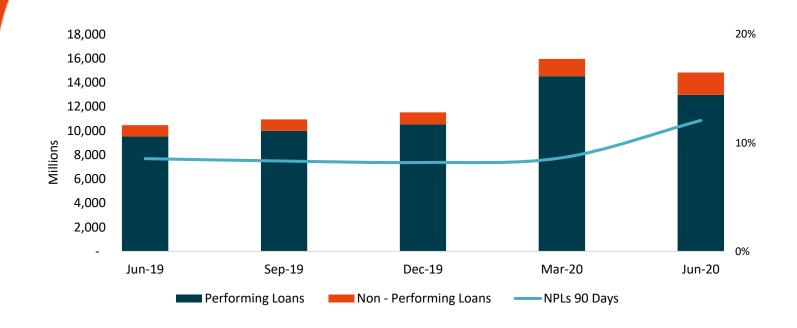
SAFEGUARD OUR COST OF **RISK**

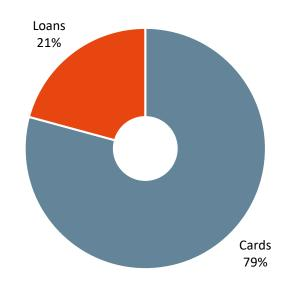
SUPPLIER & STAKEHOLDER COMMUNICATION

PROTECTING THE BALANCE SHEET



SAFEGUARDING COST OF RISK





LIMITING CREDIT EXPOSURE

Pre-COVID 19 reported pressure on consumer credit index. New credit granting was stopped on 27 March 2020. Existing portfolio risk capped by stopping credit line increases & cash advances, and reducing limits of risky accounts.

COVID-19 PROVISION

Specific COVID-19 provision for "fragile customers" involved increasing the overall provision during the COVID period introducing new COVID 19 provision strata during the crisis.

FORWARD LOOKING PROVISION

Specific forward looking provision overlay, a prudential provision held partly at BNPPF group and partly at local level.

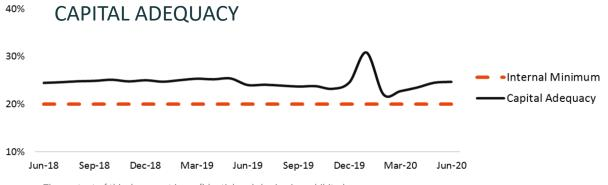


INCOME STATEMENT

BALANCE SHEET

PROTECTING THE BALANCE SHEET

	RCS Group June results	June 2020 Rm	June 2019 Rm	% change		
	Net banking income (NBI)	1 802.0	1 202.2	49.9%	Strong growth due to BAU & incorporation of Edcon.	
	Operating costs	(682.5)	(483.5)	41.2%	Growth in NBI exceeding operating costs, generating a positive jaw effect.	
	Cost of risk	(1 073.7)	(418.4)	156.6%	Increase in cost of risk impacted by Covid-19. In line with IFRS 9 methodology & BNP Group guidelines, management have followed a prudent approach and have applied a specific Covid-19 provision, which considers a forward looking view.	
	Covid-19 management provision	(87.2)	0	100%		
	Cash	2 341.3	621.5	276.7%	Strengthened cash buffer to safeguard the current liquidity capacity and cover any potential stress on future cash flows. Increase generated from the business and existing liquidity sources.	
	Gross outstanding	14 834.8	10 227.8	45.0%	Strong growth in gross outstanding due to the Edcon store card acquisition.	
	Provision allowance	(2 190.0)	(1 254.9)	74.5%	Increase in provision allowance to protect the business against potential exposure.	
	Equity	3 708.0	2 649.6	39.9%	Increase in equity due to equity injection from parent in light of Edcon acquisition.	



ANTICIPATED CAPITAL ADEQUACY LEVEL AT Dec 2020:

26.2%

No equity injection required from shareholder to maintain levels in excess of 20%



FUNDING OVERVIEW

- R1.5bn committed standby liquidity facility provided by BNP Paribas (France)
- **R2.1bn funding line** provided by BNP Paribas (Johannesburg) [2019: R1.5bn]
- 100% of RCS SA funding is guaranteed and/provided by BNP
- S&P programme rating: zaAAA / zaA-1+

Covid-19 liquidity strategy

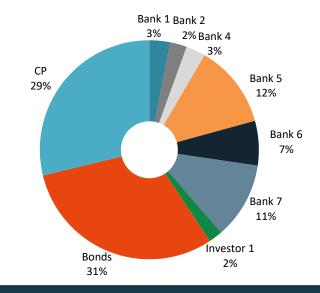
- Draw on available external committed lines
- Increase BNP Paribas (Johannesburg) facility
- Weekly monitoring of cash flow trends using the latest production levels, customer payments & available liquidity sources
- Stress scenarios performed to monitor RCS capacity to meet external debt maturities

STRENGTHENED CASH BUFFER TO R3.9BN

Includes available portion of BNPP Johannesburg funding line

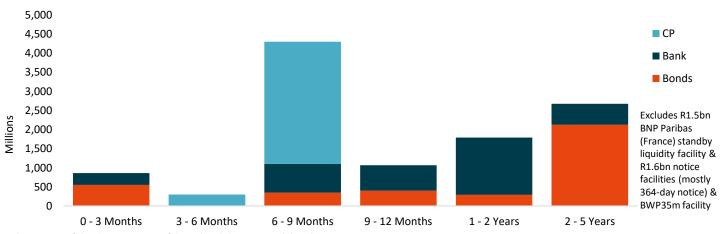
STRONG SHAREHOLDER SUPPORT THROUGH BNPP GUARANTEE

DRAWN FUNDING DIVERSIFICATION AT 31 JULY 2020

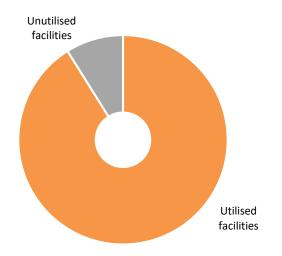


WELL DIVERSIFIED FUNDING BASE – OVER 25 FUNDERS

DRAWN FUNDING MATURITIES AT 31 JULY 2020



Successfully issued a total of R840m ZAR DCM notes in July & August



The content of this document is confidential and sharing is prohibited

EDCON UPDATE

1

RCS acquired the Absa owned portion of the Edcon Store Card portfolio with an effective date of 3 February 2020

2

RCS acquired a portion of the Edcon owned book

3

Edcon business rescue commenced in April 2020

4

Positive outcome of Edcon business rescue:

- The Foschini Group to acquire a minimum of 371 Jet stores
- Retailability to acquire profitable Edgars stores

5

RCS has strong existing relationships with both Retailability & The Foschini Group

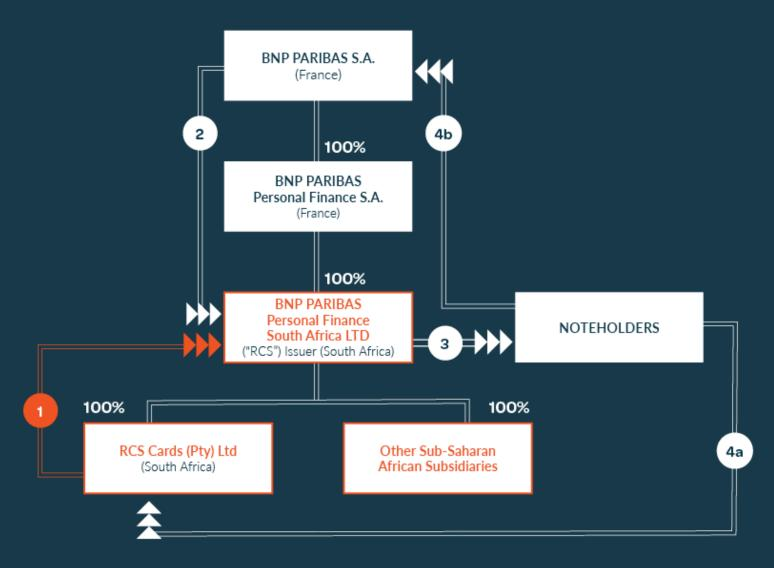
6

Successful migration of operations to RCS systems and wider RCS network





DMTN PROGRAMME MECHANICS



Step 1:

RCS Cards provides an unconditional and irrevocable guarantee to the Noteholders for the due and punctual fulfilment of all payment obligations by the Issuer of all amounts owing by the Issuer in respect of the Notes issued

Step 2:

BNP Paribas provides a conditional and irrevocable guarantee for the due and punctual fulfilment of all payment obligations by the Issuer of all amounts owing by the Issuer in respect of the Notes issued

Step 3:

The Issuer will issue notes from time to time under the Programme

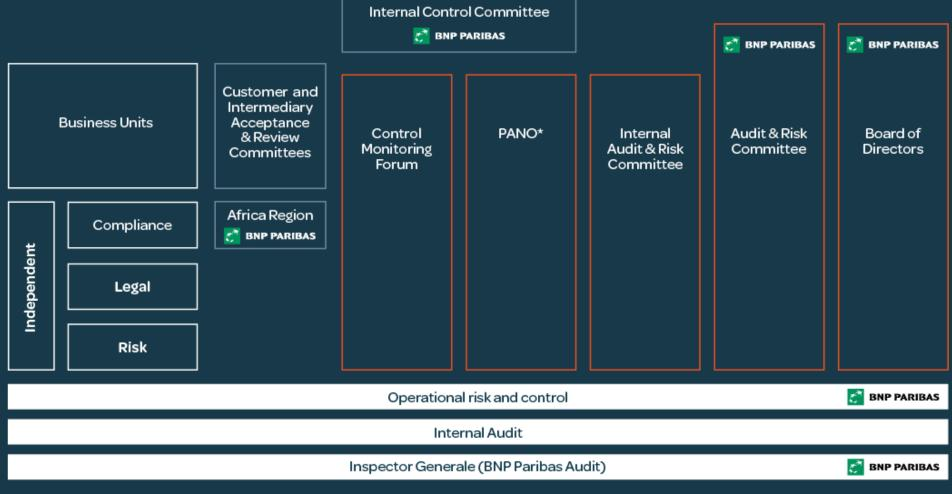
Step 4:

Where an Event Of Default occurs, Noteholders are entitled to claim against the Guarantors in the following order:

- 4a RCS Cards (after 3 business days without payment); and then
- 4b BNP Paribas (after 2 business days without payment from RCS Cards under the guarantee)
- BNP Paribas is given 8 business days to pay Noteholders following valid receipt of a duly executed payment demand



STRONG GOVERNANCE STRUCTURE





BNP PARIBAS

Bnp Paribas at a glance

KEY INDICATORS – 31 DECEMBER 2019

€44.6bn	€2,165bn	12.1%	€309bn	125%
Revenues	Total Assets	CET1 ⁽¹⁾ Ratio	Liquidity reserve	Liquidity coverage ratio
€66bn	€6.21 Earnings per share(1)	198,816	71	€8.2bn
Market cap		Employees	Countries & locations	Net Income group Share

RANKINGS & AWARDS

Corporate banking

- N°1 All Bonds in Euros by volume and number of deal (Dealogic, Year to date1)
- N°1 All Global Green Bonds in Euros and n°2 European FIC DCM by volume (Dealogic, Year to date)
- "Lead Manager of the Year for Corporate Green Bonds" (Environmental Finance Awards 2020)
- "ABS Bank of the Year" and "Corporate Securitization and Financing House of the Year" (Global Capital, March 2020)

Global markets

- N°1 EMEA Syndicated Loans Bookrunner by volume and number of deals (Dealogic, Year to date)
- N°1 European Corporate Investment Grade DCM by volume and number of deals (Dealogic, Year to date)
- N°1 in European Large Corporate Banking and N°1 in European Large Corporate Cash Management
- (Greenwich Share Leaders, January 2020)
- Top 5 Asian Large Corporate Banking and Cash Management for the first time (Greenwich Share Leaders, 2020)

Securities services

• "Best Global Custodian in Asia Pacific" (Asia Asset Management Awards, January 2020)











LONG-TERM & SHORT-TERM RATINGS

A+/A-1

Standard & Poor's Negative outlook 23 April 2020

AA-/F1+

Fitch
Rating Watch Negative 30 March 2020

Aa3/ Prime-1

Moody's
Stable outlook 9 December 2019

AA (LOW)/ R-1 (MIDDLE) DBRS Stable outlook 12 July 2019

STOCK INFORMATION

LOCATION

EURONEXT PARIS

MARKET

EURONEXT PARIS

ISIN CODE

FR0000131104



DISCLAIMER

The figures included in this presentation are unaudited. This presentation includes forward-looking statements based on current beliefs and expectations about future events. Forward-looking statements include financial projections and estimates and their underlying assumptions, statements regarding plans, objectives and expectations with respect to future events, operations, products and services, and statements regarding future performance and synergies. Forward-looking statements are not guarantees of future performance and are subject to inherent risks, uncertainties and assumptions about BNP Paribas and its subsidiaries and investments, developments of BNP Paribas and its subsidiaries, banking industry trends, future capital expenditures and acquisitions, changes in economic conditions globally or in BNP Paribas' principal local markets, the competitive market and regulatory factors. Those events are uncertain; their outcome may differ from current expectations which may in turn significantly affect expected results. Actual results may differ materially from those projected or implied in these forward looking statements. Any forward-looking statement contained in this presentation speaks as of the date of this presentation. BNP Paribas undertakes no obligation to publicly revise or update any forward-looking statements in light of new information or future events. It should be recalled in this regard that the Supervisory Review and Evaluation Process is carried out each year by the European Central Bank, which can modify each year its capital adequacy ratio requirements for BNP Paribas.

The information contained in this presentation as it relates to parties other than BNP Paribas or derived from external sources has not been independently verified and no representation or warranty expressed or implied is made as to, and no reliance should be placed on the fairness, accuracy, completeness or correctness of, the information or opinions contained herein. None of BNP Paribas or its representatives shall have any liability whatsoever in negligence or otherwise for any loss however arising from any use of this presentation or its contents or otherwise arising in connection with this presentation or any other information or material discussed.

The sum of values contained in the tables and analyses may differ slightly from the total reported due to rounding.



